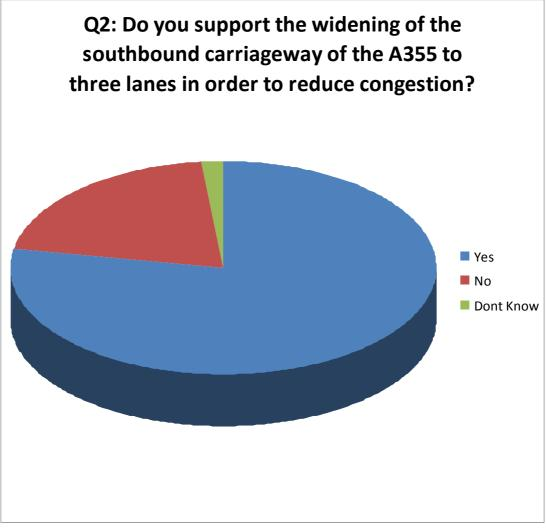
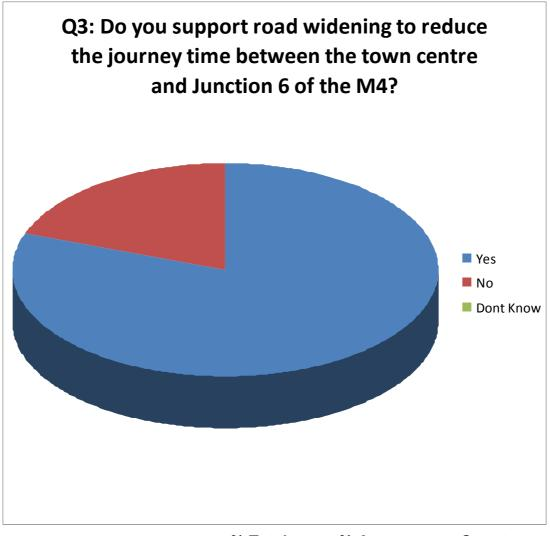


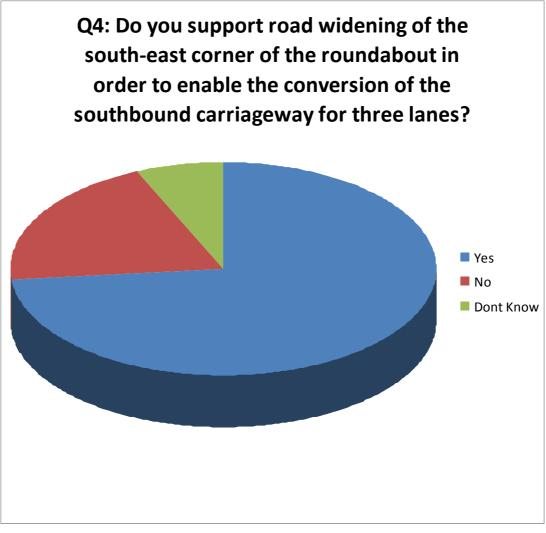
| | % Total | % Answer | Count |
|---------------------|---------|----------|-------|
| Number of Responses | 100.00% | - | 63 |
| | | | |
| Yes | 66.67% | 66.67% | 42 |
| No | 23.81% | 23.81% | 15 |
| Dont Know | 9.52% | 9.52% | 6 |
| [No Response] | 0.00% | - | 0 |
| Total | 100.00% | 100.00% | 63 |



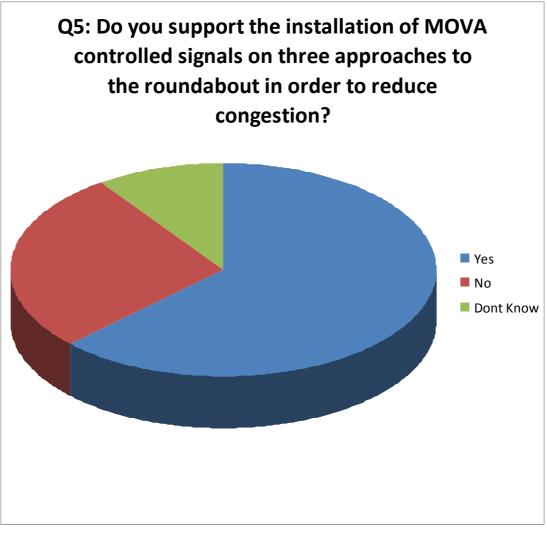
| | % Total | % Answer | Count |
|---------------------|---------|----------|-------|
| Number of Responses | 100.00% | - | 63 |
| | | | |
| Yes | 77.78% | 77.78% | 49 |
| No | 20.63% | 20.63% | 13 |
| Dont Know | 1.59% | 1.59% | 1 |
| [No Response] | 0.00% | - | 0 |
| Total | 100.00% | 100.00% | 63 |



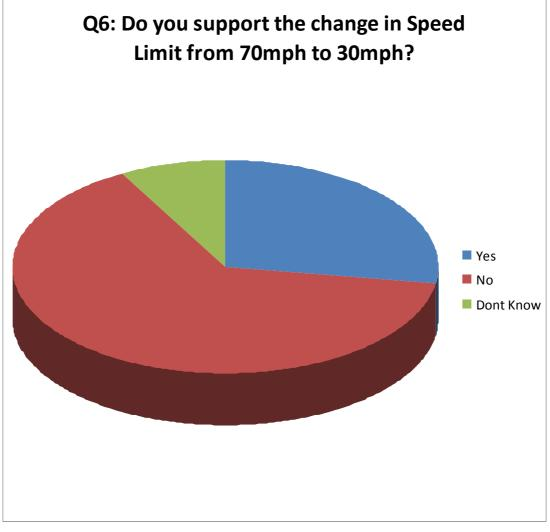
| | % Total | % Answer | Count |
|---------------------|---------|----------|-------|
| Number of Responses | 98.41% | - | 62 |
| Yes | 79.37% | 80.65% | 50 |
| Νο | 19.05% | 19.35% | 12 |
| Dont Know | 0.00% | 0.00% | 0 |
| [No Response] | 1.59% | - | 1 |
| Total | 100.00% | 100.00% | 63 |



| | % Total | % Answer | Count |
|---------------------|---------|----------|-------|
| Number of Responses | 95.24% | - | 60 |
| | | | |
| Yes | 69.84% | 73.33% | 44 |
| No | 19.05% | 20.00% | 12 |
| Dont Know | 6.35% | 6.67% | 4 |
| [No Response] | 4.76% | - | 3 |
| Total | 100.00% | 100.00% | 63 |



| | % Total | % Answer | Count |
|---------------------|---------|----------|-------|
| Number of Responses | 98.41% | - | 62 |
| | | | |
| Yes | 61.90% | 62.90% | 39 |
| Νο | 26.98% | 27.42% | 17 |
| Dont Know | 9.52% | 9.68% | 6 |
| [No Response] | 1.59% | - | 1 |
| Total | 100.00% | 100.00% | 63 |



| | % Total | % Answer | Count |
|---------------------|---------|----------|-------|
| Number of Responses | 98.41% | - | 62 |
| Yes | 26.98% | 27.42% | 17 |
| Νο | 63.49% | 64.52% | 40 |
| Dont Know | 7.94% | 8.06% | 5 |
| [No Response] | 1.59% | - | 1 |
| Total | 100.00% | 100.00% | 63 |